

TOP SHELF MULTI-TANK SINKS

TS (18-9/16"D) & TSF (24"D) Series Four Compartment Sinks (M4) with and without Drainboards



| JOB | |
|-----------|--|
| AREA | |
| ITEM NO. | |
| MODEL NO. | |

| MODELS | | | | |
|------------|--|--|--|--|
| TSF SERIES | | | | |
| TSF48M4 | | | | |
| TSF72M4-DB | | | | |
| TSF84M4-DB | | | | |
| TSF96M4-DB | | | | |
| | | | | |

KEY PRODUCT FEATURES AND BENEFITS

- Drawn, 18 gauge stainless steel sink bowl has a long life span and is dent resistant, even under heavy use.
- Models with drainboard tops are pitched to the drain, so water is evacuated quickly and effectively. With the matching insert, you still get a flat, level space to store your glassware.
- Drainboards have 'stadium' shaped perforated inserts for maximum air circulation.
- TSF units with drainboards have TSF depth (24") drainboards to maximize space for clean and dirty glassware.
- Our new, more robust Perlick Quick Clamp leg attachment still features easy tool-less installation, when legs are used.
- All stainless construction with seamless, 18 gauge stainless steel front apron for durability and ease of cleaning.

Additional Features:

- All multi-tank stainless steel sinks are comprised of 10" x 14" x 9-1/4" deep bowls with a compound pitched bottom to ensure complete drainage.
- Optional Perlick Flex Mount leg relocation kit moves rear legs forward for additional space behind the equipment or moves forward legs rearward to help avoid pesky floor drains; available on TSF units.
- Stainless steel legs with adjustable thermoplastic feet install without tools for freestanding applications.
- Optional NSF-listed commercial-grade hot/cold water faucet stands up to years of use and can be serviced from the front.



TOP SHELF MULTI-TANK SINKS

TS (18-9/16"D) & TSF (24"D) Series Four Compartment Sinks (M4) with and without Drainboards

| MODEL NOS. | | TS(F)48M4 | TS(F)72M4-DB | TS(F)84M4-DB | TS(F)96M4-DB | |
|-------------|-----------------|--|---------------------|---------------------|---------------------|--|
| DIMENSIONS: | Width In. (mm) | 48" (1219) | 72" (1829) | 84" (2134) | 96" (2438) | |
| EXTERIOR | Weight lb. (kg) | 125 (57) | 150 (68) | 16 (75) | 200 (91) | |
| | Drainboard | N/A | 12" (305) each side | 18" (458) each side | 24" (610) each side | |
| MATERIALS | Construction | All stainless steel | · | | | |
| | Top & Deck | 18 gauge stainless steel | | | | |
| | Front & Back | Seamless 18 gauge stainless steel | | | | |
| | Backsplash | Stainless steel 6" high (4" high optional) with 1" return at the top, mechanically fastened and sealed to hand sink top | | | | |
| | Drainboard | Pitched stainless steel drainboard top, all horizontal and vertical edges 1/4" radius with balled corners. Drain location is back center, 1-1/2" NPS. | | | | |
| | Legs | 1-5/8" tubular, stainless steel with 1" adjustable thermoplastic foot | | | | |
| | Bowls | Stainless steel, 10"x14"x9-1/4" deep. All horizontal and vertical edges 1-1/2" radius with balled corners. Furnished with 1-1/2" stainless steel drain socket. 8-1/2" standpipe. | | | | |
| | Water Faucet | Hot and cold, heavy-duty all brass construction, chrome plated 10" swing spout faucet. Must be ordered separately. | | | | |
| MECHANICALS | Plumbing | Drain connection: 1-1/2" NPS male. Hot and cold water connection. 3/8" braided stainless steel supply lines with optional faucet. | | | | |

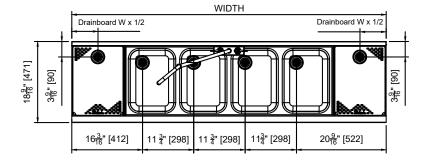
OPTIONAL ACCESSORIES (PARTIAL LIST)

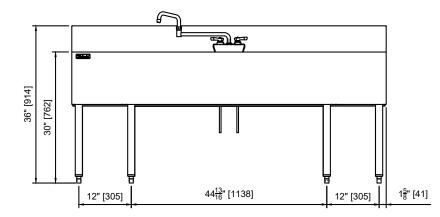
| MODEL NOS. | DESCRIPTION | | |
|-------------------|---|--|--|
| 934DJ-LF/926DJ-LF | 18" Double-jointed Swing Spouts (wall/deck mounted) | | |
| 944GN/946GN | Touch-free Faucets (wall/deck mounted) | | |
| 26483PVC | Drain Connection Kit | | |
| 7055A46 | Wet Waste Pan (drains into standpipe) | | |
| CA01 | California Health Code Requirement (weld and polish seams) for sinks with one drainboard | | |
| CA02 | California Health Code Requirement (weld and polish seams) for sinks with two drainboards | | |



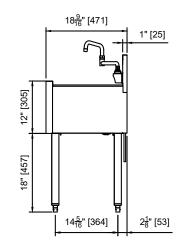


TOP SHELF MULTI-TANK SINKS TS (18-9/16"D) & TSF (24"D) Series Four Compartment Sinks (M4) with and without Drainboards





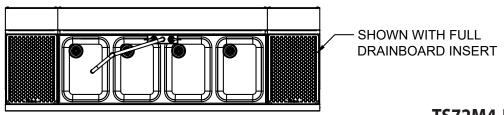




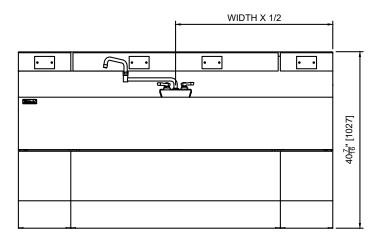
Shown with optional faucet. Must be ordered separately.

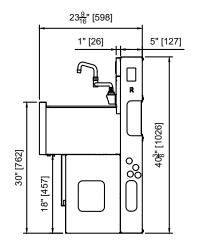


TOP SHELF MULTI-TANK SINKS TS (18-9/16"D) & TSF (24"D) Series Four Compartment Sinks (M4) with and without Drainboards







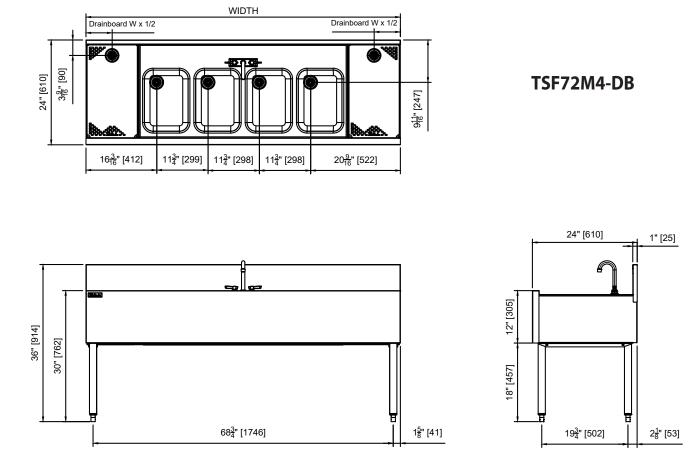


Shown with optional faucet. Must be ordered separately.





TOP SHELF MULTI-TANK SINKS TS (18-9/16"D) & TSF (24"D) Series Four Compartment Sinks (M4) with and without Drainboards

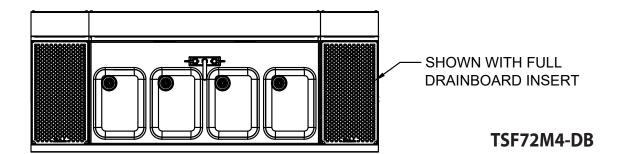


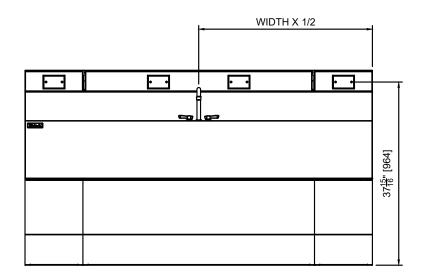
Shown with optional faucet. Must be ordered separately.

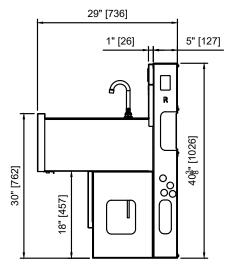
PRODUCT SPECIFICATION SHEETS ► Commercial ► Underbar ► Sinks



TOP SHELF MULTI-TANK SINKS TS (18-9/16"D) & TSF (24"D) Series Four Compartment Sinks (M4) with and without Drainboards







Shown with optional faucet. Must be ordered separately.