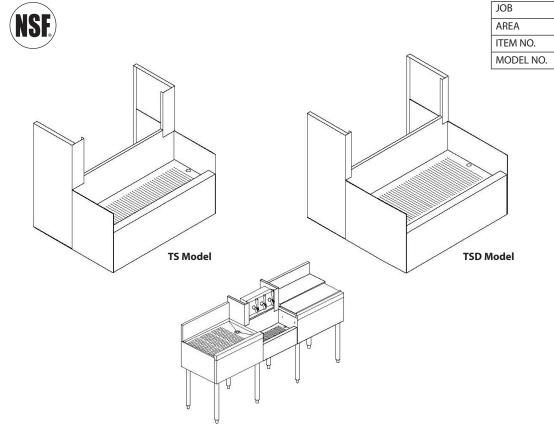
UNDERBAR BEER DRAINERS TS & TSD Series



MODELS						
TS Model	TSD Model					
7055A8	7055D8					
7055A9	7055D9					

KEY PRODUCT FEATURES AND BENEFITS

- Rear tubing chase notch allows beverage tower to be installed prior to beer drainer
- · Removable insert for easy cleaning
- Designed with a cover to hide the beer lines and creates a clean look with the tower once its installed
- Designed to work seamlessly with the undercounter space saver towers 2 thru 7 faucets available

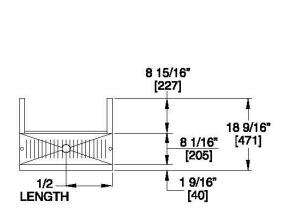
Quick Features:

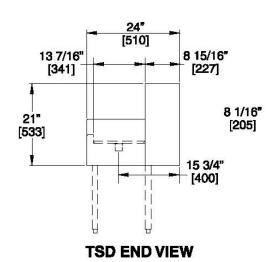
- · Lowered work surface provides space below the tower faucets to fill glasses and pitchers
- All stainless construction for improved corrosion resistance
- Space is provided for beverage lines to connect with the tower without interference

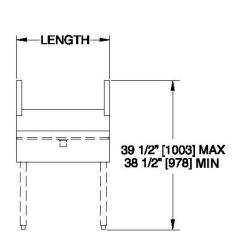
UNDERBAR BEER DRAINERS TS & TSD Series

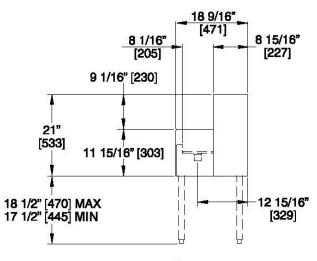
MODEL NOS.		7055A8	7055A9	7055D8	7055D9	
DIMENSIONS: EXTERIOR (mm)	Length	18-9/16" (471)		24" (610)		
	Width	18" (457)	24" (610)	18" (457)	24" (610)	
	Ship Weight lbs. (kg)	30 (14)		40 (18)		
GENERAL PARTS	General Parts	Stainless steel				
	Legs (Optional)	Stainless steel				
PLUMBING	Drain Connection	1-1/2" NPS Male				
DISPENSING HEAD*	Spacesaver Series	4040A	4060A	4040A	4060A	

^{*}Note: Dispensing tower sold separately.









TS END VIEW