WOOD GRILLS FOR BBS & PTS SERIES BACK BARS



SINGLE CONTROL GRILL

SEE SHEETS 2 THRU 4 FOR **ASSEMBLY DETAILS**

MODELS: BBS **BBSN** DDC DDS SDBS SERIES



DUAL CONTROL GRILL

SEE SHEETS 5 THRU 7 FOR ASSEMBLY DETAILS

> **MODEL** DZS60



PASS THROUGH REAR GRILL

SEE SHEETS 8 THRU 10 FOR **ASSEMBLY DETAILS**

MODELS: PTS SERIES SDPS60



SINGLE CONTROL LOW **HEIGHT GRILL**

SEE SHEETS 11 THRU 13 FOR **ASSEMBLY DETAILS**

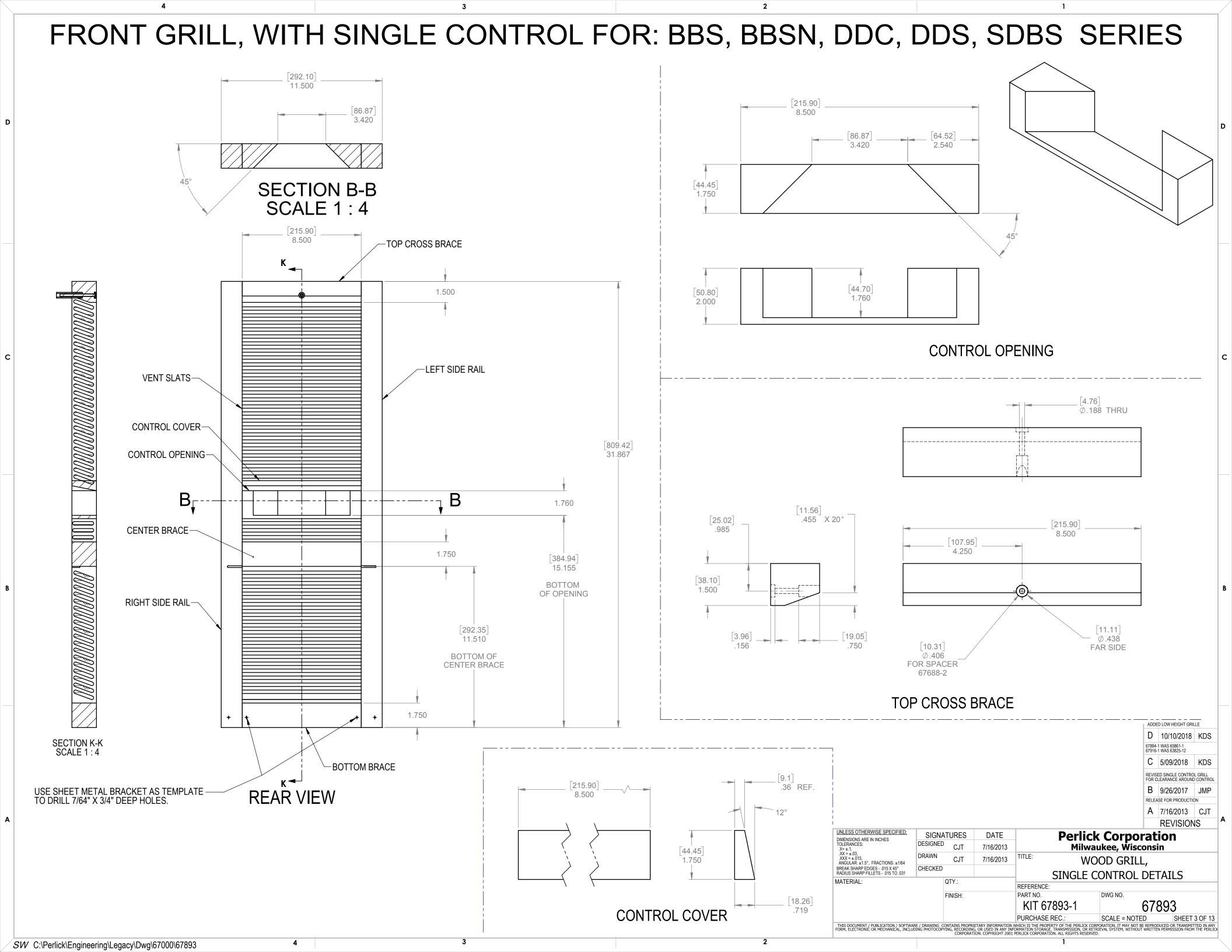
MODELS: LOW HEIGHT

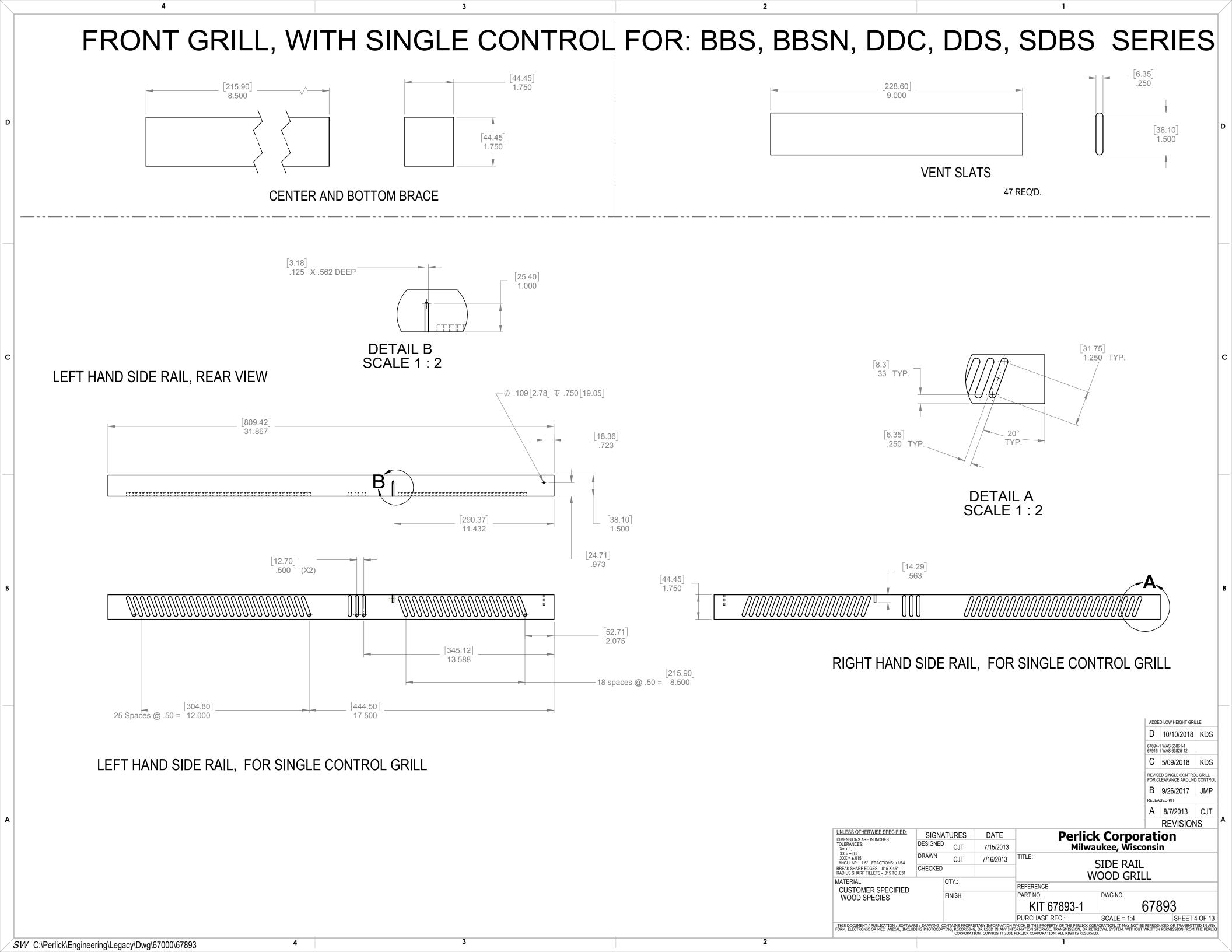
> ADDED LOW HEIGHT GRILLE D 10/10/2018 KDS C 5/09/2018 KDS B 9/26/2017 A 7/16/2013 CJT

						REVISIONS
UNLESS OTHERWISE SPECIFIED: DIMENSIONS ARE IN INCHES TOLERANCES: X= ±.103, XXX = ±.015, ANGULAR: ±1.5°, FRACTIONS: ±1/64 BREAK SHARP EDGES015 X 45° RADIUS SHARP FILLETS015 TO .031	SIGNATURES		DATE	Perlick Corporation		ation
	DESIGNED	CJT	7/16/2013	Perlick Corporation Milwaukee, Wisconsin		
	DRAWN	CJT	7/16/2013	WOOD GRILL BACK BAR, COMPRESSOR UNIT		
	CHECKED					
MATERIAL:		QTY.:				
				REFERENCE:		
		FINISH:		PART NO.	DWG NO.	
				KIT 67893-1	6	67893
	PURCHASE REC.:			SCALE = 1:4	SHEET 1 OF 13	
THIS DOCUMENT / PUBLICATION / SOFTWA FORM, ELECTRONIC OR MECHANICAL, INCLU	ARE / DRAWING O JDING PHOTOCOP	ONTAINS PROPR ING, RECORDIN CORPORAT	IETARY INFORMATION G, OR USED IN ANY IN TION. COPYRIGHT 2001	WHICH IS THE PROPERTY OF THE PER FORMATION STORAGE, TRANSMISSION PERLICK CORPORATION. ALL RIGHTS	LICK CORPORATION. IT MAY NOT BE I, OR RETRIEVAL SYSTEM, WITHOUT V RESERVED.	REPRODUCED OR TRANSMITTED IN ANY VRITTEN PERMISSION FROM THE PERLICK

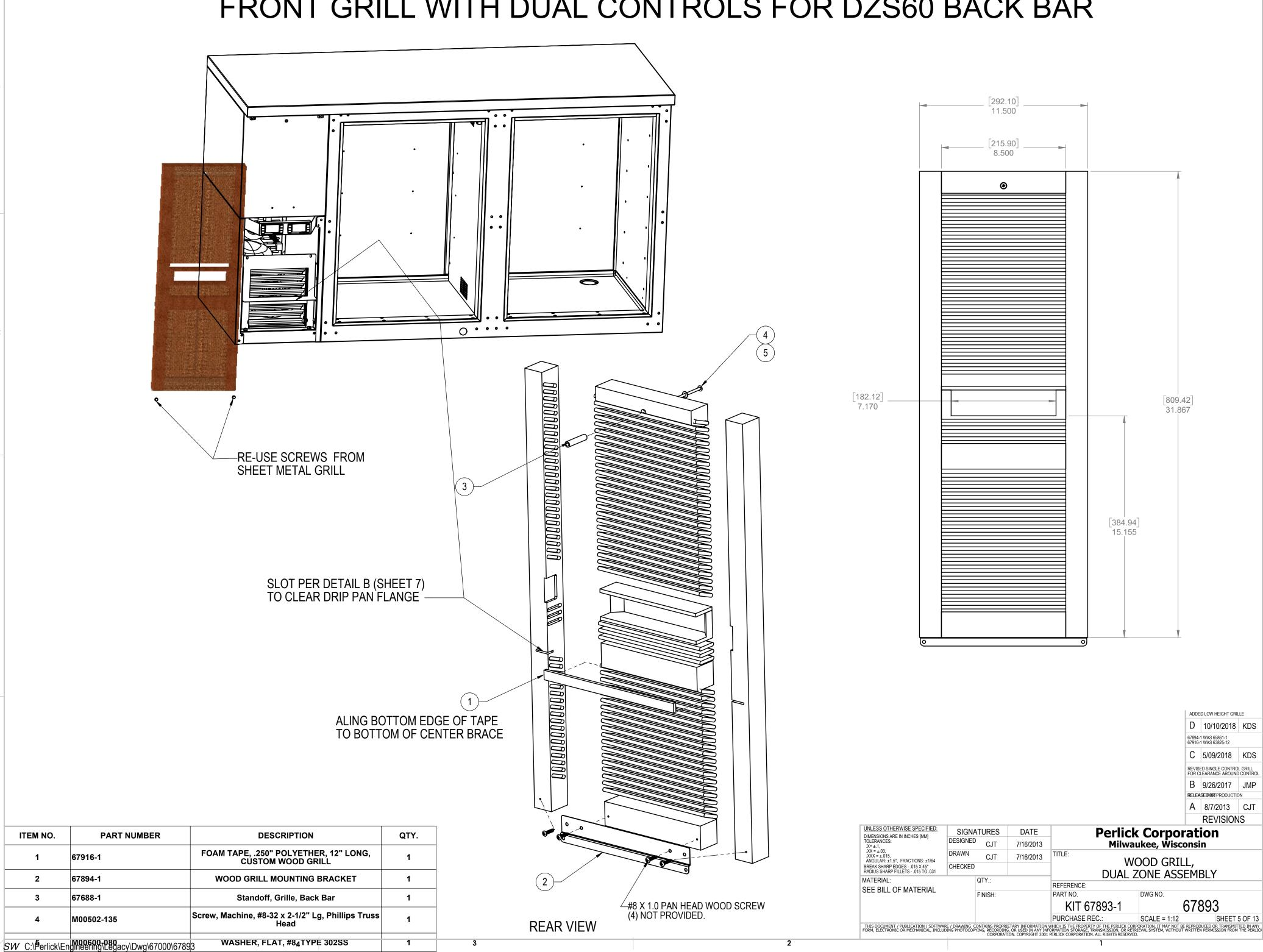
SW C:\Perlick\Engineering\Legacy\Dwg\67000\67893

FRONT GRILL, WITH SINGLE CONTROL FOR: BBS, BBSN, DDC, DDS, SDBS SERIES **BBS60 SHOWN** RE-USE SCREWS FROM SHEET METAL GRILL SLOTS PER DETAIL B (SHEET 4) TO CLEAR FLANGE OF DRIP PAN— ALING BOTTOM EDGE OF TAPE TO BOTTOM OF CENTER BRACE ADDED LOW HEIGHT GRILLE D 10/10/2018 KDS C 5/09/2018 KDS B 9/26/2017 JMP RELEASED P/N A 7/30/2012 LBJ REVISIONS UNLESS OTHERWISE SPECIFIED: **Perlick Corporation** SIGNATURES DATE ITEM NO. **PART NUMBER DESCRIPTION** QTY. DIMENSIONS ARE IN INCHES TOLERANCES: DESIGNED Milwaukee, Wisconsin 7/16/2013 IOLERANCES: X=±.1, XX =±.03, .XXX =±.015, ANGULAR: ±1.5°, FRACTIONS: ±1/64 BREAK SHARP EDGES - .015 X 45° RADIUS SHARP FILLETS - .015 TO .031 FOAM TAPE, .250" POLYETHER, 12" LONG, CUSTOM WOOD GRILL TITLE: 8/7/2013 67916-1 CJT WOOD GRILL, CHECKED 8/7/2013 SINGLE CONTROL ASSEMBLY ∠#8 X 1.0" PAN HEAD WOOD SCREWS 67894-1 WOOD GRILL MOUNTING BRACKET MATERIAL: QTY.: NOT PROVIDED. REFERENCE: SEE BILL OF MATERIALS PART NO. FINISH: 3 67688-1 Standoff, Grille, Back Bar 67893 KIT 67893-1 **REAR VIEW** Screw, Machine, #8-32 x 2-1/2" Lg, Phillips Truss Head PURCHASE REC.: NO SCALE = 1:4 M00502-135 THIS DOCUMENT / PUBLICATION / SOFTWARE / DRAWING CONTAINS PROPRIETARY INFORMATION WHICH IS THE PROPERTY OF THE PERLICK CORPORATION. IT MAY NOT BE REPRODUCED OR TRANSMITTED IN ANY FORM, ELECTRONIC OR MECHANICAL, INCLUDING PHOTOCOPYING, RECORDING, OR USED IN ANY INFORMATION STORAGE, TRANSMISSION, OR RETRIEVAL SYSTEM, WITHOUT WRITTEN PERMISSION FROM THE PERLICA CORPORATION. ALL RIGHTS RESERVED. WASHER, FLAT, #84TYPE 302SS





FRONT GRILL WITH DUAL CONTROLS FOR DZS60 BACK BAR



ITEM NO.

2

3

67916-1

67894-1

67688-1

